SIEMENS

Data sheet 3RT2037-1AC20



power contactor, AC-3e/AC-3, 65 A, 30 kW / 400 V, 3-pole, 24 V AC, 50/60 Hz, auxiliary contacts: 1 NO + 1 NC, screw terminal, size: S2 $\,$

product brand name	SIRIUS
product designation	Power contactor
product type designation	3RT2
General technical data	
size of contactor	S2
product extension	
 function module for communication 	No
auxiliary switch	Yes
power loss [W] for rated value of the current	
 at AC in hot operating state 	11.4 W
 at AC in hot operating state per pole 	3.8 W
without load current share typical	17.2 W
insulation voltage	
 of main circuit with degree of pollution 3 rated value 	690 V
 of auxiliary circuit with degree of pollution 3 rated value 	690 V
surge voltage resistance	
 of main circuit rated value 	6 kV
of auxiliary circuit rated value	6 kV
maximum permissible voltage for protective separation between coil and main contacts according to EN 60947-1	400 V
shock resistance at rectangular impulse	
• at AC	11.8g / 5 ms, 7.4g / 10 ms
shock resistance with sine pulse	
• at AC	18.5g / 5 ms, 11.6g / 10 ms
mechanical service life (operating cycles)	
 of contactor typical 	10 000 000
 of the contactor with added electronically optimized auxiliary switch block typical 	5 000 000
of the contactor with added auxiliary switch block typical	10 000 000
reference code according to IEC 81346-2	Q
Substance Prohibitance (Date)	10/01/2014
Ambient conditions	
installation altitude at height above sea level maximum	2 000 m
ambient temperature	
during operation	-25 +60 °C
during storage	-55 +80 °C
relative humidity minimum	10 %
relative humidity at 55 °C according to IEC 60068-2-30 maximum	95 %
Main circuit	
number of poles for main current circuit	3

number of NO contacts for main contacts	3
operating voltage	
• at AC-3 rated value maximum	690 V
at AC-3e rated value maximum	690 V
operational current	
 at AC-1 at 400 V at ambient temperature 40 °C rated 	80 A
value	
• at AC-1	
 up to 690 V at ambient temperature 40 °C rated value 	80 A
— up to 690 V at ambient temperature 60 °C rated	70 A
value	
• at AC-3	
— at 400 V rated value	65 A
— at 500 V rated value	65 A
— at 690 V rated value	47 A
• at AC-3e	
— at 400 V rated value	65 A
— at 500 V rated value	65 A
— at 690 V rated value	47 A
• at AC-4 at 400 V rated value	55 A
• at AC-5a up to 690 V rated value	70.4 A
• at AC-5b up to 400 V rated value	53.9 A
• at AC-6a	
— up to 230 V for current peak value n=20 rated value	56.9 A
— up to 400 V for current peak value n=20 rated value	56.9 A
— up to 500 V for current peak value n=20 rated value	56.9 A
— up to 690 V for current peak value n=20 rated value	47 A
• at AC-6a	
— up to 230 V for current peak value n=30 rated value	38 A
— up to 400 V for current peak value n=30 rated value	38 A
— up to 500 V for current peak value n=30 rated value	38 A
— up to 690 V for current peak value n=30 rated value	38 A
minimum cross-section in main circuit at maximum AC-1 rated value	25 mm²
value operational current for approx. 200000 operating cycles at	25 mm²
value operational current for approx. 200000 operating cycles at AC-4	
value operational current for approx. 200000 operating cycles at AC-4 • at 400 V rated value	28 A
value operational current for approx. 200000 operating cycles at AC-4 • at 400 V rated value • at 690 V rated value	
value operational current for approx. 200000 operating cycles at AC-4 • at 400 V rated value • at 690 V rated value operational current	28 A
value operational current for approx. 200000 operating cycles at AC-4 • at 400 V rated value • at 690 V rated value operational current • at 1 current path at DC-1	28 A 22 A
value operational current for approx. 200000 operating cycles at AC-4 • at 400 V rated value • at 690 V rated value operational current • at 1 current path at DC-1 — at 24 V rated value	28 A 22 A 55 A
value operational current for approx. 200000 operating cycles at AC-4 • at 400 V rated value • at 690 V rated value operational current • at 1 current path at DC-1 — at 24 V rated value — at 60 V rated value	28 A 22 A 55 A 23 A
operational current for approx. 200000 operating cycles at AC-4 • at 400 V rated value • at 690 V rated value operational current • at 1 current path at DC-1 — at 24 V rated value — at 60 V rated value — at 110 V rated value	28 A 22 A 55 A 23 A 4.5 A
operational current for approx. 200000 operating cycles at AC-4 • at 400 V rated value • at 690 V rated value operational current • at 1 current path at DC-1 — at 24 V rated value — at 60 V rated value — at 110 V rated value — at 220 V rated value	28 A 22 A 55 A 23 A 4.5 A 1 A
value operational current for approx. 200000 operating cycles at AC-4 • at 400 V rated value • at 690 V rated value operational current • at 1 current path at DC-1 — at 24 V rated value — at 60 V rated value — at 110 V rated value — at 120 V rated value — at 440 V rated value — at 440 V rated value	28 A 22 A 55 A 23 A 4.5 A 1 A 0.4 A
value operational current for approx. 200000 operating cycles at AC-4 • at 400 V rated value • at 690 V rated value operational current • at 1 current path at DC-1 — at 24 V rated value — at 60 V rated value — at 110 V rated value — at 220 V rated value — at 440 V rated value — at 600 V rated value — at 600 V rated value — at 600 V rated value	28 A 22 A 55 A 23 A 4.5 A 1 A
operational current for approx. 200000 operating cycles at AC-4 • at 400 V rated value • at 690 V rated value operational current • at 1 current path at DC-1 — at 24 V rated value — at 60 V rated value — at 110 V rated value — at 220 V rated value — at 440 V rated value — at 600 V rated value — at 600 V rated value • with 2 current paths in series at DC-1	28 A 22 A 55 A 23 A 4.5 A 1 A 0.4 A 0.25 A
value operational current for approx. 200000 operating cycles at AC-4 • at 400 V rated value • at 690 V rated value operational current • at 1 current path at DC-1 — at 24 V rated value — at 60 V rated value — at 110 V rated value — at 220 V rated value — at 440 V rated value — at 600 V rated value — at 600 V rated value — at 600 V rated value — at 220 V rated value — at 440 V rated value — at 600 V rated value • with 2 current paths in series at DC-1 — at 24 V rated value	28 A 22 A 55 A 23 A 4.5 A 1 A 0.4 A 0.25 A
operational current for approx. 200000 operating cycles at AC-4 • at 400 V rated value • at 690 V rated value operational current • at 1 current path at DC-1 — at 24 V rated value — at 60 V rated value — at 110 V rated value — at 220 V rated value — at 440 V rated value — at 600 V rated value — at 600 V rated value — at 24 V rated value — at 600 V rated value • with 2 current paths in series at DC-1 — at 24 V rated value — at 60 V rated value — at 60 V rated value	28 A 22 A 55 A 23 A 4.5 A 1 A 0.4 A 0.25 A
operational current for approx. 200000 operating cycles at AC-4 • at 400 V rated value • at 690 V rated value operational current • at 1 current path at DC-1 — at 24 V rated value — at 60 V rated value — at 110 V rated value — at 220 V rated value — at 440 V rated value — at 600 V rated value — at 440 V rated value — at 600 V rated value — at 600 V rated value • with 2 current paths in series at DC-1 — at 24 V rated value — at 60 V rated value — at 60 V rated value — at 60 V rated value — at 110 V rated value — at 60 V rated value — at 60 V rated value	28 A 22 A 55 A 23 A 4.5 A 1 A 0.4 A 0.25 A 55 A 45 A
operational current for approx. 200000 operating cycles at AC-4 • at 400 V rated value • at 690 V rated value operational current • at 1 current path at DC-1 — at 24 V rated value — at 60 V rated value — at 110 V rated value — at 220 V rated value — at 440 V rated value — at 600 V rated value • with 2 current paths in series at DC-1 — at 24 V rated value — at 60 V rated value — at 110 V rated value — at 220 V rated value — at 220 V rated value — at 220 V rated value	28 A 22 A 55 A 23 A 4.5 A 1 A 0.4 A 0.25 A 55 A 45 A 45 A
operational current for approx. 200000 operating cycles at AC-4 • at 400 V rated value • at 690 V rated value operational current • at 1 current path at DC-1 — at 24 V rated value — at 60 V rated value — at 110 V rated value — at 220 V rated value — at 600 V rated value — at 24 V rated value — at 22 V rated value — at 24 V rated value — at 25 V rated value — at 26 V rated value — at 27 V rated value — at 28 V rated value — at 29 V rated value — at 20 V rated value — at 20 V rated value — at 24 V rated value	28 A 22 A 55 A 23 A 4.5 A 1 A 0.4 A 0.25 A 55 A 45 A 45 A 45 A 45 A
operational current for approx. 200000 operating cycles at AC-4 • at 400 V rated value • at 690 V rated value operational current • at 1 current path at DC-1 — at 24 V rated value — at 60 V rated value — at 110 V rated value — at 220 V rated value — at 440 V rated value — at 600 V rated value — at 600 V rated value — at 600 V rated value • with 2 current paths in series at DC-1 — at 24 V rated value — at 60 V rated value — at 20 V rated value — at 440 V rated value — at 600 V rated value — at 600 V rated value	28 A 22 A 55 A 23 A 4.5 A 1 A 0.4 A 0.25 A 55 A 45 A 45 A
operational current for approx. 200000 operating cycles at AC-4 • at 400 V rated value • at 690 V rated value operational current • at 1 current path at DC-1 — at 24 V rated value — at 60 V rated value — at 110 V rated value — at 220 V rated value — at 440 V rated value — at 600 V rated value — at 600 V rated value — at 600 V rated value • with 2 current paths in series at DC-1 — at 24 V rated value — at 60 V rated value — at 440 V rated value — at 440 V rated value — at 10 V rated value — at 440 V rated value — at 440 V rated value — at 600 V rated value	28 A 22 A 55 A 23 A 4.5 A 1 A 0.4 A 0.25 A 55 A 45 A 45 A 45 A 5 A 1 A 0.8 A
operational current for approx. 200000 operating cycles at AC-4 • at 400 V rated value • at 690 V rated value operational current • at 1 current path at DC-1 — at 24 V rated value — at 60 V rated value — at 110 V rated value — at 220 V rated value — at 440 V rated value — at 600 V rated value — at 600 V rated value — at 600 V rated value • with 2 current paths in series at DC-1 — at 24 V rated value — at 60 V rated value — at 440 V rated value — at 60 V rated value — at 60 V rated value — at 110 V rated value — at 440 V rated value • with 3 current paths in series at DC-1 — at 24 V rated value	28 A 22 A 55 A 23 A 4.5 A 1 A 0.4 A 0.25 A 55 A 45 A 45 A 5 A 1 A 0.8 A
operational current for approx. 200000 operating cycles at AC-4 • at 400 V rated value • at 690 V rated value operational current • at 1 current path at DC-1 — at 24 V rated value — at 60 V rated value — at 110 V rated value — at 220 V rated value — at 440 V rated value — at 600 V rated value — at 600 V rated value — at 600 V rated value • with 2 current paths in series at DC-1 — at 24 V rated value — at 110 V rated value — at 60 V rated value — at 60 V rated value — at 220 V rated value — at 60 V rated value — at 220 V rated value — at 220 V rated value — at 220 V rated value — at 24 V rated value — at 440 V rated value — at 24 V rated value — at 600 V rated value — at 24 V rated value	28 A 22 A 55 A 23 A 4.5 A 1 A 0.4 A 0.25 A 55 A 45 A 45 A 5 A 1 A 0.8 A
operational current for approx. 200000 operating cycles at AC-4 • at 400 V rated value • at 690 V rated value operational current • at 1 current path at DC-1 — at 24 V rated value — at 60 V rated value — at 110 V rated value — at 440 V rated value — at 600 V rated value — at 24 V rated value — at 60 V rated value — at 110 V rated value — at 440 V rated value — at 110 V rated value — at 440 V rated value — at 220 V rated value — at 24 V rated value — at 600 V rated value	28 A 22 A 55 A 23 A 4.5 A 1 A 0.4 A 0.25 A 55 A 45 A 45 A 5 A 5 A 5 A
operational current for approx. 200000 operating cycles at AC-4 • at 400 V rated value • at 690 V rated value operational current • at 1 current path at DC-1 — at 24 V rated value — at 60 V rated value — at 110 V rated value — at 220 V rated value — at 440 V rated value — at 600 V rated value • with 2 current paths in series at DC-1 — at 24 V rated value — at 60 V rated value — at 60 V rated value — at 60 V rated value — at 60 V rated value — at 110 V rated value — at 440 V rated value — at 220 V rated value — at 24 V rated value — at 24 V rated value — at 600 V rated value — at 600 V rated value — at 600 V rated value — at 110 V rated value — at 24 V rated value — at 24 V rated value — at 24 V rated value — at 20 V rated value	28 A 22 A 55 A 23 A 4.5 A 1 A 0.4 A 0.25 A 55 A 45 A 45 A 5 A 1 A 0.8 A
operational current for approx. 200000 operating cycles at AC-4 • at 400 V rated value • at 690 V rated value operational current • at 1 current path at DC-1 — at 24 V rated value — at 60 V rated value — at 110 V rated value — at 440 V rated value — at 600 V rated value — at 24 V rated value — at 60 V rated value — at 110 V rated value — at 440 V rated value — at 110 V rated value — at 440 V rated value — at 220 V rated value — at 24 V rated value — at 600 V rated value	28 A 22 A 55 A 23 A 4.5 A 1 A 0.4 A 0.25 A 55 A 45 A 45 A 5 A 5 A 5 A 5 A

	— at 24 V rated value	35 A
	— at 60 V rated value	6 A
	— at 220 V rated value	1 A
- with 2 current paths in series at DC-3 at DC-5 - at 24 V raied value - at 200 V raied va	— at 440 V rated value	0.1 A
	— at 600 V rated value	0.06 A
	 with 2 current paths in series at DC-3 at DC-5 	
	— at 24 V rated value	55 A
al 220 V risted value at 600 V risted value 55 A at 24 V risted value 55 A at 27 V risted value 25 A at 600 V risted value 25 A -	— at 60 V rated value	45 A
	— at 110 V rated value	25 A
■ 1800 V rited value 0.16 A	— at 220 V rated value	5 A
* with 3 current paths in series at DC-3 at DC-5	— at 440 V rated value	0.27 A
	— at 600 V rated value	0.16 A
	 with 3 current paths in series at DC-3 at DC-5 	
at 110 V rated value at 220 V rated value at 800 V rated value 20 rated value	— at 24 V rated value	55 A
	— at 60 V rated value	55 A
	— at 110 V rated value	55 A
operating power • at AC-2 at 40 OV rated value • at AC-3 — at 230 V rated value — at 400 V rated value — at 500 V rated value — at 600 V rated value — at 600 V rated value — at 500 V rated value — at 600	— at 220 V rated value	25 A
operating power • at AC-2 at 40 OV rated value • at AC-3 — at 230 V rated value — at 400 V rated value — at 500 V rated value — at 600 V rated value — at 600 V rated value — at 500 V rated value — at 600	— at 440 V rated value	0.6 A
at AC-2 at 400 V rated value		
• at AC-2 at 400 V rated value • at AC-3 — at 230 V rated value — at 400 V rated value — at 500 V rated value — at 690 V rated value — at 400 V rated value — at 600 V rated value • at 400 V rated value • at 600 V rated value • at 600 V rated value • up to 230 V for current peak value n=20 rated value • up to 500 V for current peak value n=20 rated value • up to 500 V for current peak value n=20 rated value • up to 500 V for current peak value n=30 rated value • up to 500 V for curren		
- at 230 V rated value		30 kW
at 400 V rated value at 690 V rated value at 690 V rated value at 690 V rated value at 230 V rated value at 230 V rated value at 400 V rated value at 690 V for current peak value n=20 rated value at 690 V for current peak value n=20 rated value at 690 V for current peak value n=20 rated value at 690 V for current peak value n=30 rated value at 690 V for current peak value n=60 rated value at		18.5 kW
- at 500 V rated value - at 690 V rated value - 37 kW * at AC-3e - at 230 V rated value		
at AC-3e — at 230 V rated value — at 400 V rated value — at 500 V rated value — at 500 V rated value — at 690 V rated value • at 400 V rated value • at 400 V rated value • at 690 V rated value • pu to 230 V for current peak value n=20 rated value • up to 500 V for current peak value n=20 rated value • up to 500 V for current peak value n=20 rated value • up to 500 V for current peak value n=20 rated value • up to 500 V for current peak value n=30 rated value • up to 230 V for current peak value n=30 rated value • up to 500 V for current		
• at AC-3e — at 230 V rated value — at 690 V rated value — at 60-3 maximum — at 60-3 maximum — at 60-3 maximum — at 60-4 ma		
- at 230 V rated value - at 400 V rated value - at 590 V rated value - at 690 V for current peak value n=20 rated value - at 690 V for current peak value n=20 rated value - at 690 V for current peak value n=20 rated value - at 690 V for current peak value n=20 rated value - at 690 V for current peak value n=20 rated value - at 690 V for current peak value n=20 rated value - at 690 V for current peak value n=30 rated value - at 690 V for current peak		37 KVV
- at 400 V rated value - at 500 V rated value 37 kW operating power for approx. 200000 operating cycles at AC-4 • at 400 V rated value • at 690 V rated value • up to 400 V for current peak value n=20 rated value • up to 500 V for current peak value n=20 rated value • up to 500 V for current peak value n=20 rated value • up to 690 V for current peak value n=30 rated value • up to 500 V for current peak value n=30 rated value • up to 500 V for current peak value n=30 rated value • up to 500 V for current peak value n=30 rated value • up to 500 V for current peak value n=30 rated value • up to 500 V for current peak value n=30 rated value • up to 500 V for current peak value n=30 rated value • up to 500 V for current peak value n=30 rated value • up to 500 V for current peak value n=30 rated value • up to 500 V for current peak value n=30 rated value • up to 600 V for current peak value n=30 rated value • up to 600 V for current peak value n=30 rated value • up to 600 V for current peak value n=30 rated value • up to 600 V for current peak value n=30 rated value • up to 600 V for current peak value n=30 rated value • up to 600 V for current peak value n=30 rated value • to 500 V for current peak value n=30 rated value • to 600 V for current peak value n=30 rated value • to 600 V for current peak value n=30 rated value • to 600 V for current peak value n=30 rated value • to 600 V for current peak value n=30 rated value • to 600 V for current peak value n=30 rated value • to 600 V for current peak value n=30 rated value • to 600 V for current peak value n=30 rated value • to 600 V for current peak value n=30 rated value • to 600 V for current peak value n=30 rated value • to 600 V for current peak value n=30 rated value • to 600 V for current peak value n=30 rated value • to 600 V for current peak value n=30 rated value • to 600 V for current peak value n=30 rated value • to 600 V for current peak val		40 E IAM
- at 500 V rated value - at 690 V rated value - at 690 V rated value operating power for approx. 200000 operating cycles at AC-4 • at 400 V rated value • at 690 V rated value • at 690 V rated value operating apparent power at AC-6a • up to 230 V for current peak value n=20 rated value • up to 400 V for current peak value n=20 rated value • up to 500 V for current peak value n=20 rated value • up to 500 V for current peak value n=20 rated value • up to 500 V for current peak value n=20 rated value operating apparent power at AC-6a • up to 230 V for current peak value n=30 rated value operating apparent power at AC-6a • up to 500 V for current peak value n=30 rated value • up to 500 V for current peak value n=30 rated value • up to 690 V for current peak value n=30 rated value • up to 690 V for current peak value n=30 rated value • up to 690 V for current peak value n=30 rated value • initited to 1 s switching at zero current maximum • limited to 5 s switching at zero current maximum • limited to 50 s switching at zero current maximum • limited to 60 s switching at zero current maximum • limited to 60 s switching at zero current maximum • limited to 60 s switching at zero current maximum • limited to 60 s switching at zero current maximum • limited to 60 s switching at zero current maximum • limited to 60 s switching at zero current maximum • limited to 60 s switching at zero current maximum • limited to 60 s switching at zero current maximum • limited to 60 s switching at zero current maximum • limited to 60 s switching at zero current maximum • limited to 60 s switching at zero current maximum • limited to 60 s switching at zero current maximum • limited to 60 s switching at zero current maximum • limited to 60 s switching at zero current maximum • limited to 60 s switching at zero current maximum • limited to 60 s switching at zero current maximum • limited to 60 s switching at zero current maximum • limited to 60 s switching at zero current maximum • limited to 60 s switching at zero current maximum • li		
operating power for approx. 200000 operating cycles at AC-4 at 400 V rated value at 690 V rated value 14.7 kW 20 kW operating apparent power at AC-6a up to 230 V for current peak value n=20 rated value up to 500 V for current peak value n=20 rated value up to 500 V for current peak value n=20 rated value up to 690 V for current peak value n=20 rated value up to 500 V for current peak value n=20 rated value up to 500 V for current peak value n=30 rated value operating apparent power at AC-6a up to 230 V for current peak value n=30 rated value up to 500 V for current peak value n=30 rated value up to 500 V for current peak value n=30 rated value up to 500 V for current peak value n=30 rated value up to 500 V for current peak value n=30 rated value sup to 500 V for current peak value n=30 rated value up to 500 V for current peak value n=30 rated value up to 500 V for current peak value n=30 rated value up to 500 V for current peak value n=30 rated value up to 500 V for current peak value n=30 rated value 32.8 kVA 550 X Use minimum cross-section acc. to AC-1 rated value ilimited to 1 s switching at zero current maximum ilimited to 30 s switching at zero current maximum ilimited to 30 s switching at zero current maximum ilimited to 30 s switching at zero current maximum ilimited to 30 s switching at zero current maximum ilimited to 30 s switching at zero current maximum at AC-3 maximum ot AC-1 maximum at AC-3 maximum at AC-3 maximum at AC-3 maximum ot AC-4 maximum at AC-4 maximum at AC-4 maximum operating frequency at AC-4 maximum at AC-4 maximum ot AC-4 maximum at AC-4 maximum operating frequency at AC-4 maximum ot AC-4 maximum out at AC-4 maximum out at AC-3 maximum out at AC-3 maximum out at AC-4 maximum		
operating power for approx. 20000 operating cycles at AC-4 • at 400 V rated value • at 690 V rated value • up to 230 V for current peak value n=20 rated value • up to 500 V for current peak value n=20 rated value • up to 500 V for current peak value n=20 rated value • up to 690 V for current peak value n=20 rated value • up to 690 V for current peak value n=20 rated value • up to 690 V for current peak value n=30 rated value • up to 230 V for current peak value n=30 rated value • up to 230 V for current peak value n=30 rated value • up to 230 V for current peak value n=30 rated value • up to 500 V for current peak value n=30 rated value • up to 500 V for current peak value n=30 rated value • up to 500 V for current peak value n=30 rated value • up to 500 V for current peak value n=30 rated value • up to 690 V for current peak value n=30 rated value • limited to 1 s switching at zero current maximum • limited to 10 s switching at zero current maximum • limited to 10 s switching at zero current maximum • limited to 10 s switching at zero current maximum • limited to 60 s switching at zero current maximum • limited to 60 s switching at zero current maximum • limited to 60 s switching at zero current maximum • limited to 60 s switching at zero current maximum • limited to 60 s switching at zero current maximum • limited to 60 s switching at zero current maximum • limited to 60 s switching at zero current maximum • limited to 60 s switching at zero current maximum • limited to 60 s switching at zero current maximum • limited to 60 s switching at zero current maximum • limited to 60 s switching at zero current maximum • limited to 60 s switching at zero current maximum • limited to 60 s switching at zero current maximum • limited to 60 s switching at zero current maximum • limited to 60 s switching at zero current maximum • limited to 60 s switching at zero current maximum • limited to 60 s switching at zero current maximum • limited to 60 s switching at zero current maximum • limited to 60 s switching at zero curre		
* at 400 V rated value * at 690 V rated value * at 690 V rated value * operating apparent power at AC-6a * up to 230 V for current peak value n=20 rated value * up to 400 V for current peak value n=20 rated value * up to 690 V for current peak value n=20 rated value * up to 690 V for current peak value n=20 rated value * up to 690 V for current peak value n=20 rated value * ou pto 230 V for current peak value n=30 rated value * up to 230 V for current peak value n=30 rated value * up to 400 V for current peak value n=30 rated value * up to 690 V for current peak value n=30 rated value * up to 690 V for current peak value n=30 rated value * up to 690 V for current peak value n=30 rated value * up to 690 V for current peak value n=30 rated value * up to 690 V for current peak value n=30 rated value * up to 690 V for current peak value n=30 rated value * up to 690 V for current peak value n=30 rated value * up to 690 V for current peak value n=30 rated value * up to 690 V for current peak value n=30 rated value * up to 690 V for current peak value n=30 rated value * up to 690 V for current peak value n=30 rated value * up to 690 V for current peak value n=30 rated value * up to 690 V for current peak value n=30 rated value * up to 690 V for current peak value n=30 rated value * value n=30 rated value * 32.8 kVA * 45.3 kVA * 45.3 kVA * 45.3 kVA * 45.4 kVA * 45.5		37 KW
at 400 V rated value at 690 V rated value operating apparent power at AC-6a up to 230 V for current peak value n=20 rated value up to 500 V for current peak value n=20 rated value up to 690 V for current peak value n=20 rated value up to 230 V for current peak value n=20 rated value up to 690 V for current peak value n=30 rated value up to 230 V for current peak value n=30 rated value up to 400 V for current peak value n=30 rated value up to 500 V for current peak value n=30 rated value up to 500 V for current peak value n=30 rated value up to 500 V for current peak value n=30 rated value up to 690 V for current peak value n=30 rated value up to 690 V for current peak value n=30 rated value short-time withstand current in cold operating state up to 40 °C ilimited to 1 s switching at zero current maximum ilimited to 5 s switching at zero current maximum ilimited to 10 s switching at zero current maximum ilimited to 60 s switching at zero current maximum ilimited to 60 s switching at zero current maximum ilimited to 60 s switching at zero current maximum ilimited to 60 s switching at zero current maximum ilimited to 60 s switching at zero current maximum ilimited to 60 s switching at zero current maximum ilimited to 60 s switching at zero current maximum ilimited to 60 s switching at zero current maximum ilimited to 60 s switching at zero current maximum at AC-3 maximum at AC-3 maximum at AC-3 maximum at AC-3 maximum at AC-4 maximum		
operating apparent power at AC-6a oup to 230 V for current peak value n=20 rated value oup to 500 V for current peak value n=20 rated value oup to 500 V for current peak value n=20 rated value oup to 690 V for current peak value n=20 rated value oup to 690 V for current peak value n=20 rated value operating apparent power at AC-6a oup to 230 V for current peak value n=30 rated value oup to 500 V for current peak value n=30 rated value oup to 500 V for current peak value n=30 rated value oup to 690 V for		14.7 kW
operating apparent power at AC-6a • up to 230 V for current peak value n=20 rated value • up to 400 V for current peak value n=20 rated value • up to 500 V for current peak value n=20 rated value • up to 500 V for current peak value n=20 rated value • up to 690 V for current peak value n=20 rated value • up to 230 V for current peak value n=30 rated value • up to 230 V for current peak value n=30 rated value • up to 400 V for current peak value n=30 rated value • up to 500 V for current peak value n=30 rated value • up to 500 V for current peak value n=30 rated value • up to 690 V for current peak value n=30 rated value • up to 690 V for current peak value n=30 rated value • up to 690 V for current peak value n=30 rated value • up to 690 V for current peak value n=30 rated value • limited to 1 s switching at zero current maximum • limited to 5 s switching at zero current maximum • limited to 10 s switching at zero current maximum • limited to 30 s switching at zero current maximum • limited to 30 s switching at zero current maximum • limited to 60 s switching at zero current maximum • limited to 60 s switching at zero current maximum • limited to 60 s switching at zero current maximum 730 A; Use minimum cross-section acc. to AC-1 rated value • limited to 60 s switching at zero current maximum 272 A; Use minimum cross-section acc. to AC-1 rated value 736 A; Use minimum cross-section acc. to AC-1 rated value 800 1/h • at AC-2 maximum • at AC-3 maximum • at AC-4 maximum • at AC-4 maximum • at AC-3 maximum • at AC-4 maximum • at AC-4 maximum • at AC-4 maximum	at 690 V rated value	20 kW
up to 230 V for current peak value n=20 rated value up to 400 V for current peak value n=20 rated value up to 500 V for current peak value n=20 rated value up to 690 V for current peak value n=20 rated value up to 690 V for current peak value n=20 rated value up to 690 V for current peak value n=30 rated value up to 230 V for current peak value n=30 rated value up to 400 V for current peak value n=30 rated value up to 500 V for current peak value n=30 rated value up to 500 V for current peak value n=30 rated value up to 690 V for current peak value n=30 rated value up to 500 V for current peak value n=30 rated value up to 690 V for c		
up to 400 V for current peak value n=20 rated value up to 500 V for current peak value n=20 rated value up to 690 V for current peak value n=20 rated value operating apparent power at AC-6a up to 230 V for current peak value n=30 rated value up to 400 V for current peak value n=30 rated value up to 500 V for current peak value n=30 rated value up to 500 V for current peak value n=30 rated value up to 500 V for current peak value n=30 rated value up to 690 V for current peak value n=30 rated value up to 690 V for current peak value n=30 rated value short-time withstand current in cold operating state up to 40 °C ilmited to 1 s switching at zero current maximum ilmited to 10 s switching at zero current maximum ilmited to 30 s switching at zero current maximum ilmited to 30 s switching at zero current maximum ilmited to 60 s switching at zero current maximum ilmited to 60 s switching at zero current maximum ilmited to 60 s switching at zero current maximum at AC operating frequency at AC at AC foon 1/h at AC-2 maximum at AC-3 maximum at AC-3 maximum at AC-3 maximum at AC-4 maximum at AC-3 maximum at AC-4 maximum at AC-5 maximum at AC		22.6 kVA
up to 500 V for current peak value n=20 rated value up to 690 V for current peak value n=20 rated value operating apparent power at AC-6a up to 230 V for current peak value n=30 rated value up to 400 V for current peak value n=30 rated value up to 500 V for current peak value n=30 rated value up to 690 V for current peak value n=30 rated value up to 690 V for current peak value n=30 rated value up to 690 V for current peak value n=30 rated value up to 690 V for current peak value n=30 rated value up to 690 V for current peak value n=30 rated value up to 690 V for current peak value n=30 rated value short-time withstand current in cold operating state up to 40 °C ilimited to 1 s switching at zero current maximum ilimited to 5 s switching at zero current maximum ilimited to 10 s switching at zero current maximum ilimited to 30 s switching at zero current maximum ilimited to 60 s switching at zero current maximum		
• up to 690 V for current peak value n=20 rated value operating apparent power at AC-6a • up to 230 V for current peak value n=30 rated value • up to 400 V for current peak value n=30 rated value • up to 500 V for current peak value n=30 rated value • up to 690 V for current peak value n=30 rated value • up to 690 V for current peak value n=30 rated value • up to 690 V for current peak value n=30 rated value • up to 690 V for current peak value n=30 rated value • limited to 1 s switching at zero current maximum • limited to 5 s switching at zero current maximum • limited to 10 s switching at zero current maximum • limited to 30 s switching at zero current maximum • limited to 60 s switching at		
operating apparent power at AC-6a • up to 230 V for current peak value n=30 rated value • up to 400 V for current peak value n=30 rated value • up to 500 V for current peak value n=30 rated value • up to 690 V for current peak value n=30 rated value • up to 690 V for current peak value n=30 rated value • up to 690 V for current in cold operating state up to 40 °C • limited to 1 s switching at zero current maximum • limited to 5 s switching at zero current maximum • limited to 10 s switching at zero current maximum • limited to 10 s switching at zero current maximum • limited to 30 s switching at zero current maximum • limited to 60 s switching at zero current maximum • limited to 60 s switching at zero current maximum • limited to 60 s switching at zero current maximum • limited to 60 s switching at zero current maximum • limited to 60 s switching at zero current maximum • limited to 60 s switching at zero current maximum • limited to 60 s switching at zero current maximum • loos day to the form of the		
• up to 230 V for current peak value n=30 rated value • up to 400 V for current peak value n=30 rated value • up to 500 V for current peak value n=30 rated value • up to 690 V for current peak value n=30 rated value • up to 690 V for current peak value n=30 rated value • up to 690 V for current peak value n=30 rated value • limited to 1 s switching at zero current maximum • limited to 5 s switching at zero current maximum • limited to 10 s switching at zero current maximum • limited to 10 s switching at zero current maximum • limited to 30 s switching at zero current maximum • limited to 6		00.11077
 up to 400 V for current peak value n=30 rated value up to 500 V for current peak value n=30 rated value up to 690 V for current peak value n=30 rated value short-time withstand current in cold operating state up to 40 °C limited to 1 s switching at zero current maximum limited to 5 s switching at zero current maximum limited to 10 s switching at zero current maximum limited to 30 s switching at zero current maximum limited to 60 s switching at zero current maximum limited to 60 s switching at zero current maximum limited to 60 s switching at zero current maximum limited to 60 s switching at zero current maximum limited to 60 s switching at zero current maximum limited to 60 s switching at zero current maximum limited to 60 s switching at zero current maximum limited to 60 s switching at zero current maximum limited to 60 s switching at zero current maximum limited to 60 s switching at zero current maximum limited to 60 s switching at zero current maximum limited to 60 s switching at zero current maximum limited to 60 s switching at zero current maximum limited to 60 s switching at zero current maximum limited to 60 s switching at zero current maximum limited to 60 s switching at zero current maximum limited to 60 s switching at zero current maximum limited to 60 s switching at zero current maximum limited to 60 s switching at zero current maximum limited to 60 s switching at zero current maximum limited to 60 s switching at zero current maximum limited to 60 s switching at zero current maximum limited to 60 s switching at zero current maximum limited to 60 s switching at zero current maximum limited to 60 s switching at zero current maximum limited to 60 s switching at zero current maximum limited to 6		15.1 k)/A
up to 500 V for current peak value n=30 rated value up to 690 V for current peak value n=30 rated value short-time withstand current in cold operating state up to 40 °C limited to 1 s switching at zero current maximum limited to 5 s switching at zero current maximum limited to 10 s switching at zero current maximum limited to 30 s switching at zero current maximum limited to 60 s switching at zero current maximum limited to 60 s switching at zero current maximum limited to 60 s switching at zero current maximum no-load switching frequency at AC state of the switching state up to 45.3 kVA 45.4 kVA 45.3 kVA 45.4 kVA 45.3 k		
• up to 690 V for current peak value n=30 rated value short-time withstand current in cold operating state up to 40 °C • limited to 1 s switching at zero current maximum • limited to 5 s switching at zero current maximum • limited to 10 s switching at zero current maximum • limited to 30 s switching at zero current maximum • limited to 30 s switching at zero current maximum • limited to 60 s switching at zero current maximum • limited to 60 s switching at zero current maximum • limited to 60 s switching at zero current maximum 730 A; Use minimum cross-section acc. to AC-1 rated value 520 A; Use minimum cross-section acc. to AC-1 rated value 272 A; Use minimum cross-section acc. to AC-1 rated value 75000 1/h 75000 1/h 9at AC-2 maximum 400 1/h • at AC-3 maximum 700 1/h • at AC-4 maximum 700 1/h • at AC-4 maximum 700 1/h		
short-time withstand current in cold operating state up to 40 °C • limited to 1 s switching at zero current maximum • limited to 5 s switching at zero current maximum • limited to 10 s switching at zero current maximum • limited to 30 s switching at zero current maximum • limited to 30 s switching at zero current maximum • limited to 60 s switching at zero current maximum • limited to 60 s switching at zero current maximum • limited to 60 s switching at zero current maximum • limited to 60 s switching at zero current maximum 730 A; Use minimum cross-section acc. to AC-1 rated value 520 A; Use minimum cross-section acc. to AC-1 rated value 272 A; Use minimum cross-section acc. to AC-1 rated value 736 A; Use minimum cross-section acc. to AC-1 rated value 737 A; Use minimum cross-section acc. to AC-1 rated value 738 A; Use minimum cross-section acc. to AC-1 rated value 739 A; Use minimum cross-section acc. to AC-1 rated value 740 A; Use minimum cross-section acc. to AC-1 rated value 750 A; Use minimum cross-section acc. to AC-1 rated value 750 A; Use minimum cross-section acc. to AC-1 rated value 750 A; Use minimum cross-section acc. to AC-1 rated value 750 A; Use minimum cross-section acc. to AC-1 rated value 750 A; Use minimum cross-section acc. to AC-1 rated value 750 A; Use minimum cross-section acc. to AC-1 rated value 750 A; Use minimum cross-section acc. to AC-1 rated value 750 A; Use minimum cross-section acc. to AC-1 rated value 750 A; Use minimum cross-section acc. to AC-1 rated value 750 A; Use minimum cross-section acc. to AC-1 rated value 750 A; Use minimum cross-section acc. to AC-1 rated value 750 A; Use minimum cross-section acc. to AC-1 rated value 750 A; Use minimum cross-section acc. to AC-1 rated value 750 A; Use minimum cross-section acc. to AC-1 rated value 750 A; Use minimum cross-section acc. to AC-1 rated value 750 A; Use minimum cross-section acc. to AC-1 rated value 750 A; Use minimum cross-section acc. to AC-1 rated value 750 A; Use minimum cross-secti		
• limited to 1 s switching at zero current maximum • limited to 5 s switching at zero current maximum • limited to 5 s switching at zero current maximum • limited to 10 s switching at zero current maximum • limited to 30 s switching at zero current maximum • limited to 30 s switching at zero current maximum • limited to 60 s switching at zero current maximum • limited to 60 s switching at zero current maximum • limited to 60 s switching frequency • at AC • at AC-1 maximum • at AC-2 maximum • at AC-3 maximum • at AC-3 maximum • at AC-3 maximum • at AC-4 maximum • at AC-9 maximum •		HU. UVM
 limited to 1 s switching at zero current maximum limited to 5 s switching at zero current maximum limited to 10 s switching at zero current maximum limited to 10 s switching at zero current maximum limited to 30 s switching at zero current maximum limited to 60 s switching at zero current maximum limited to 60 s switching at zero current maximum limited to 60 s switching at zero current maximum limited to 60 s switching frequency at AC operating frequency at AC-1 maximum at AC-2 maximum at AC-3 maximum at AC-3 maximum at AC-3 maximum at AC-4 maximum 		
 limited to 5 s switching at zero current maximum limited to 10 s switching at zero current maximum limited to 30 s switching at zero current maximum limited to 60 s switching at zero current maximum limited to 60 s switching at zero current maximum at AC at AC-1 maximum at AC-2 maximum at AC-3 maximum at AC-4 maximum at AC-5 maximum at AC-6 maximum at AC-6 maximum at AC-7 maximum at AC-8 maximum at AC-8 maximum at AC-9 maximum at		1 055 A; Use minimum cross-section acc. to AC-1 rated value
 limited to 10 s switching at zero current maximum limited to 30 s switching at zero current maximum limited to 60 s switching at zero current maximum limited to 60 s switching at zero current maximum no-load switching frequency at AC at AC-1 maximum at AC-2 maximum at AC-3 maximum at AC-3 maximum at AC-3 maximum at AC-4 maximum 		
 limited to 30 s switching at zero current maximum limited to 60 s switching at zero current maximum 272 A; Use minimum cross-section acc. to AC-1 rated value no-load switching frequency at AC operating frequency at AC-1 maximum at AC-2 maximum at AC-3 maximum at AC-3e maximum at AC-3e maximum at AC-4 maximum at AC-4 maximum at AC-4 maximum 	-	
 limited to 60 s switching at zero current maximum no-load switching frequency at AC operating frequency at AC-1 maximum at AC-2 maximum at AC-3 maximum at AC-3e maximum at AC-3e maximum at AC-4 maximum at AC-4 maximum at AC-4 maximum at AC-4 maximum 		
no-load switching frequency at AC 5 000 1/h operating frequency at AC-1 maximum at AC-2 maximum at AC-3 maximum at AC-3 maximum at AC-3e maximum at AC-4 maximum 700 1/h	-	
 at AC 5 000 1/h operating frequency at AC-1 maximum at AC-2 maximum at AC-3 maximum at AC-3e maximum at AC-3e maximum at AC-4 maximum 200 1/h 		2. 2, 500 minimum oroso sociion doc. to no mateu value
operating frequency 800 1/h • at AC-1 maximum 800 1/h • at AC-2 maximum 400 1/h • at AC-3 maximum 700 1/h • at AC-3e maximum 700 1/h • at AC-4 maximum 200 1/h		5 000 1/h
 at AC-1 maximum at AC-2 maximum at AC-3 maximum at AC-3e maximum at AC-3e maximum at AC-4 maximum at AC-4 maximum 		0 000 mil
 at AC-2 maximum at AC-3 maximum at AC-3e maximum at AC-3e maximum at AC-4 maximum 200 1/h 		800 1/h
 at AC-3 maximum at AC-3e maximum at AC-4 maximum 200 1/h 		
 at AC-3e maximum at AC-4 maximum 200 1/h 		
• at AC-4 maximum 200 1/h		
Control Circuit/ Control		200 1/11
	Control circuit/ Control	

type of voltage of the control supply voltage	AC
control supply voltage at AC	
at 50 Hz rated value	24 V
at 60 Hz rated value	24 V
operating range factor control supply voltage rated value of magnet coil at AC	
● at 50 Hz	0.8 1.1
• at 60 Hz	0.85 1.1
apparent pick-up power of magnet coil at AC	
• at 50 Hz	210 VA
• at 60 Hz	188 VA
inductive power factor with closing power of the coil	
● at 50 Hz	0.69
● at 60 Hz	0.65
apparent holding power of magnet coil at AC	
● at 50 Hz	17.2 VA
● at 60 Hz	16.5 VA
inductive power factor with the holding power of the coil	
● at 50 Hz	0.36
● at 60 Hz	0.39
closing delay	
• at AC	10 80 ms
opening delay	
• at AC	10 18 ms
arcing time	10 20 ms
control version of the switch operating mechanism	Standard A1 - A2
Auxiliary circuit	
number of NC contacts for auxiliary contacts instantaneous contact	1
number of NO contacts for auxiliary contacts instantaneous contact	1
operational current at AC-12 maximum	10 A
operational current at AC-12 maximum operational current at AC-15	10 A
·	10 A
operational current at AC-15	
operational current at AC-15 at 230 V rated value at 400 V rated value at 500 V rated value	10 A 3 A 2 A
operational current at AC-15 at 230 V rated value at 400 V rated value	10 A 3 A
operational current at AC-15 • at 230 V rated value • at 400 V rated value • at 500 V rated value • at 690 V rated value operational current at DC-12	10 A 3 A 2 A 1 A
operational current at AC-15 • at 230 V rated value • at 400 V rated value • at 500 V rated value • at 690 V rated value operational current at DC-12 • at 24 V rated value	10 A 3 A 2 A 1 A
operational current at AC-15 • at 230 V rated value • at 400 V rated value • at 500 V rated value • at 690 V rated value operational current at DC-12 • at 24 V rated value • at 48 V rated value	10 A 3 A 2 A 1 A
operational current at AC-15 • at 230 V rated value • at 400 V rated value • at 500 V rated value • at 690 V rated value operational current at DC-12 • at 24 V rated value • at 48 V rated value • at 60 V rated value • at 60 V rated value	10 A 3 A 2 A 1 A 10 A 6 A 6 A
operational current at AC-15 • at 230 V rated value • at 400 V rated value • at 500 V rated value • at 690 V rated value operational current at DC-12 • at 24 V rated value • at 48 V rated value • at 60 V rated value • at 61 V rated value • at 61 V rated value • at 110 V rated value	10 A 3 A 2 A 1 A 10 A 6 A 6 A 6 A 3 A
operational current at AC-15 • at 230 V rated value • at 400 V rated value • at 500 V rated value • at 690 V rated value operational current at DC-12 • at 24 V rated value • at 48 V rated value • at 60 V rated value • at 110 V rated value • at 125 V rated value	10 A 3 A 2 A 1 A 10 A 6 A 6 A 3 A 2 A
operational current at AC-15 • at 230 V rated value • at 400 V rated value • at 500 V rated value • at 690 V rated value operational current at DC-12 • at 24 V rated value • at 48 V rated value • at 60 V rated value • at 110 V rated value • at 125 V rated value • at 220 V rated value	10 A 3 A 2 A 1 A 10 A 6 A 6 A 3 A 2 A 1 A
operational current at AC-15 • at 230 V rated value • at 400 V rated value • at 500 V rated value • at 690 V rated value operational current at DC-12 • at 24 V rated value • at 48 V rated value • at 60 V rated value • at 110 V rated value • at 125 V rated value • at 220 V rated value • at 600 V rated value • at 600 V rated value • at 600 V rated value	10 A 3 A 2 A 1 A 10 A 6 A 6 A 3 A 2 A
operational current at AC-15 • at 230 V rated value • at 400 V rated value • at 500 V rated value • at 690 V rated value operational current at DC-12 • at 24 V rated value • at 48 V rated value • at 60 V rated value • at 110 V rated value • at 125 V rated value • at 220 V rated value • at 600 V rated value	10 A 3 A 2 A 1 A 10 A 6 A 6 A 3 A 2 A 1 A 0.15 A
operational current at AC-15 • at 230 V rated value • at 400 V rated value • at 500 V rated value • at 690 V rated value operational current at DC-12 • at 24 V rated value • at 48 V rated value • at 60 V rated value • at 110 V rated value • at 125 V rated value • at 220 V rated value • at 600 V rated value • at 220 V rated value • at 600 V rated value	10 A 3 A 2 A 1 A 10 A 6 A 6 A 6 A 2 A 1 A 0.15 A
operational current at AC-15 • at 230 V rated value • at 400 V rated value • at 500 V rated value • at 690 V rated value operational current at DC-12 • at 24 V rated value • at 48 V rated value • at 60 V rated value • at 110 V rated value • at 125 V rated value • at 220 V rated value • at 600 V rated value • at 220 V rated value • at 24 V rated value • at 48 V rated value • at 24 V rated value operational current at DC-13 • at 24 V rated value • at 48 V rated value	10 A 3 A 2 A 1 A 10 A 6 A 6 A 3 A 2 A 1 A 10 A 2 A 1 A 0.15 A
operational current at AC-15 • at 230 V rated value • at 400 V rated value • at 500 V rated value • at 690 V rated value operational current at DC-12 • at 24 V rated value • at 48 V rated value • at 110 V rated value • at 125 V rated value • at 220 V rated value • at 220 V rated value • at 600 V rated value • at 48 V rated value operational current at DC-13 • at 24 V rated value • at 48 V rated value • at 60 V rated value • at 60 V rated value	10 A 3 A 2 A 1 A 10 A 6 A 6 A 3 A 2 A 1 A 10 A 2 A 1 A 0.15 A
operational current at AC-15 • at 230 V rated value • at 400 V rated value • at 500 V rated value • at 690 V rated value operational current at DC-12 • at 24 V rated value • at 48 V rated value • at 60 V rated value • at 110 V rated value • at 125 V rated value • at 220 V rated value • at 600 V rated value operational current at DC-13 • at 24 V rated value • at 60 V rated value	10 A 3 A 2 A 1 A 10 A 6 A 6 A 3 A 2 A 1 A 0.15 A
operational current at AC-15 • at 230 V rated value • at 400 V rated value • at 500 V rated value • at 690 V rated value operational current at DC-12 • at 24 V rated value • at 48 V rated value • at 60 V rated value • at 110 V rated value • at 125 V rated value • at 600 V rated value • at 220 V rated value • at 600 V rated value • at 110 V rated value	10 A 3 A 2 A 1 A 10 A 6 A 6 A 3 A 2 A 1 A 0.15 A
operational current at AC-15 • at 230 V rated value • at 400 V rated value • at 500 V rated value • at 690 V rated value • at 24 V rated value • at 48 V rated value • at 60 V rated value • at 110 V rated value • at 125 V rated value • at 220 V rated value • at 600 V rated value • at 48 V rated value • at 125 V rated value • at 125 V rated value • at 600 V rated value • at 600 V rated value • at 600 V rated value • at 125 V rated value	10 A 3 A 2 A 1 A 10 A 6 A 6 A 6 A 3 A 2 A 1 A 0.15 A 10 A 2 A 2 A 1 A 0.9 A 0.3 A
operational current at AC-15 • at 230 V rated value • at 400 V rated value • at 500 V rated value • at 690 V rated value operational current at DC-12 • at 24 V rated value • at 48 V rated value • at 60 V rated value • at 110 V rated value • at 125 V rated value • at 220 V rated value • at 600 V rated value • at 600 V rated value • at 600 V rated value • at 125 V rated value • at 24 V rated value • at 15 V rated value • at 24 V rated value • at 25 V rated value • at 25 V rated value • at 25 V rated value • at 26 V rated value • at 27 V rated value • at 28 V rated value • at 100 V rated value • at 100 V rated value • at 125 V rated value	10 A 3 A 2 A 1 A 10 A 6 A 6 A 3 A 2 A 1 A 0.15 A 10 A 2 A 2 A 1 A 0.9 A 0.3 A 0.1 A
operational current at AC-15 • at 230 V rated value • at 400 V rated value • at 500 V rated value • at 690 V rated value operational current at DC-12 • at 24 V rated value • at 48 V rated value • at 60 V rated value • at 110 V rated value • at 125 V rated value • at 220 V rated value • at 600 V rated value • at 600 V rated value • at 600 V rated value • at 125 V rated value • at 220 V rated value • at 125 V rated value • at 220 V rated value • at 24 V rated value • at 25 V rated value • at 600 V rated value • at 600 V rated value • at 125 V rated value • at 125 V rated value • at 600 V rated value	10 A 3 A 2 A 1 A 10 A 6 A 6 A 6 A 3 A 2 A 1 A 0.15 A 10 A 2 A 2 A 1 A 0.9 A 0.3 A
operational current at AC-15 • at 230 V rated value • at 400 V rated value • at 500 V rated value • at 690 V rated value operational current at DC-12 • at 24 V rated value • at 48 V rated value • at 60 V rated value • at 110 V rated value • at 125 V rated value • at 220 V rated value • at 600 V rated value • at 24 V rated value • at 48 V rated value • at 25 V rated value • at 20 V rated value • at 600 V rated value	10 A 3 A 2 A 1 A 10 A 6 A 6 A 3 A 2 A 1 A 0.15 A 10 A 2 A 2 A 1 A 0.9 A 0.3 A 0.1 A
operational current at AC-15 • at 230 V rated value • at 400 V rated value • at 500 V rated value • at 690 V rated value operational current at DC-12 • at 24 V rated value • at 48 V rated value • at 60 V rated value • at 110 V rated value • at 125 V rated value • at 220 V rated value • at 600 V rated value • at 600 V rated value • at 600 V rated value • at 48 V rated value • at 24 V rated value • at 48 V rated value • at 110 V rated value • at 25 V rated value • at 600 V rated value • at 600 V rated value • at 600 V rated value • at 125 V rated value • at 125 V rated value • at 600 V rated value • at 125 V rated value • at 600 V rated value • at 600 V rated value • at 600 V rated value	10 A 3 A 2 A 1 A 10 A 6 A 6 A 3 A 2 A 1 A 0.15 A 10 A 2 A 2 A 1 A 0.9 A 0.3 A 0.1 A 1 faulty switching per 100 million (17 V, 1 mA)
operational current at AC-15 • at 230 V rated value • at 400 V rated value • at 500 V rated value • at 690 V rated value • at 24 V rated value • at 48 V rated value • at 60 V rated value • at 110 V rated value • at 125 V rated value • at 220 V rated value • at 600 V rated value • at 600 V rated value • at 600 V rated value • at 125 V rated value • at 220 V rated value • at 600 V rated value • at 24 V rated value • at 24 V rated value • at 25 V rated value • at 26 V rated value • at 60 V rated value • at 60 V rated value • at 60 V rated value • at 110 V rated value • at 125 V rated value • at 125 V rated value • at 126 V rated value • at 127 V rated value • at 128 V rated value • at 129 V rated value • at 200 V rated value • at 200 V rated value • at 600 V rated value • at 600 V rated value • at 600 V rated value	10 A 3 A 2 A 1 A 10 A 6 A 6 A 3 A 2 A 1 A 0.15 A 10 A 2 A 2 A 2 A 1 A 0.9 A 0.3 A 0.1 A 1 faulty switching per 100 million (17 V, 1 mA)
operational current at AC-15 • at 230 V rated value • at 400 V rated value • at 500 V rated value • at 690 V rated value operational current at DC-12 • at 24 V rated value • at 48 V rated value • at 60 V rated value • at 110 V rated value • at 125 V rated value • at 220 V rated value • at 600 V rated value • at 600 V rated value • at 600 V rated value • at 220 V rated value • at 220 V rated value • at 24 V rated value • at 48 V rated value • at 48 V rated value • at 600 V rated value • at 600 V rated value • at 600 V rated value • at 110 V rated value • at 125 V rated value • at 125 V rated value • at 126 V rated value • at 127 V rated value • at 128 V rated value • at 129 V rated value • at 100 V rated value • at 600 V rated value • at 480 V rated value • at 480 V rated value • at 480 V rated value • at 600 V rated value	10 A 3 A 2 A 1 A 10 A 6 A 6 A 3 A 2 A 1 A 0.15 A 10 A 2 A 2 A 1 A 0.9 A 0.3 A 0.1 A 1 faulty switching per 100 million (17 V, 1 mA)
operational current at AC-15 • at 230 V rated value • at 400 V rated value • at 500 V rated value • at 690 V rated value operational current at DC-12 • at 24 V rated value • at 48 V rated value • at 60 V rated value • at 110 V rated value • at 125 V rated value • at 220 V rated value • at 600 V rated value • at 600 V rated value • at 600 V rated value • at 125 V rated value • at 600 V rated value • at 600 V rated value • at 600 V rated value • at 110 V rated value • at 125 V rated value • at 600 V rated value • at 600 V rated value • at 110 V rated value • at 110 V rated value • at 125 V rated value • at 125 V rated value • at 1260 V rated value • at 220 V rated value • at 600 V rated value • at 600 V rated value contact reliability of auxiliary contacts UL/CSA ratings full-load current (FLA) for 3-phase AC motor • at 480 V rated value • at 600 V rated value	10 A 3 A 2 A 1 A 10 A 6 A 6 A 3 A 2 A 1 A 0.15 A 10 A 2 A 2 A 1 A 0.9 A 0.3 A 0.1 A 1 faulty switching per 100 million (17 V, 1 mA)
operational current at AC-15 • at 230 V rated value • at 400 V rated value • at 500 V rated value • at 690 V rated value operational current at DC-12 • at 24 V rated value • at 48 V rated value • at 60 V rated value • at 110 V rated value • at 125 V rated value • at 220 V rated value • at 600 V rated value • at 600 V rated value • at 600 V rated value • at 220 V rated value • at 220 V rated value • at 24 V rated value • at 48 V rated value • at 48 V rated value • at 600 V rated value • at 600 V rated value • at 600 V rated value • at 110 V rated value • at 125 V rated value • at 125 V rated value • at 126 V rated value • at 127 V rated value • at 128 V rated value • at 129 V rated value • at 100 V rated value • at 600 V rated value • at 480 V rated value • at 480 V rated value • at 480 V rated value • at 600 V rated value	10 A 3 A 2 A 1 A 10 A 6 A 6 A 3 A 2 A 1 A 0.15 A 10 A 2 A 2 A 1 A 0.9 A 0.3 A 0.1 A 1 faulty switching per 100 million (17 V, 1 mA)

— at 230 V rated value	10 hp
• for 3-phase AC motor	
— at 200/208 V rated value	20 hp
— at 220/230 V rated value	20 hp
— at 460/480 V rated value	50 hp
— at 575/600 V rated value	50 hp
contact rating of auxiliary contacts according to UL	A600 / P600
Short-circuit protection	
design of the fuse link	
 for short-circuit protection of the main circuit 	
 — with type of coordination 1 required 	gG: 250 A (690 V, 100 kA), aM: 160 A (690 V, 100 kA), BS88: 200 A (415 V, 80
with type of accignment 2 required	kA) gG: 125A (690V,100kA), aM: 63A (690V,100kA), BS88: 100A (415V,80kA)
 — with type of assignment 2 required for short-circuit protection of the auxiliary switch required 	gG: 10 A (500 V, 1 kA)
Installation/ mounting/ dimensions	gG. 10 A (500 V, 1 KA)
, and the second	+/_180° rotation possible on vertical mounting surface; can be tilted forward and
mounting position	+/-180° rotation possible on vertical mounting surface; can be tilted forward and backward by +/- 22.5° on vertical mounting surface
fastening method	screw and snap-on mounting onto 35 mm DIN rail according to DIN EN 60715
side-by-side mounting	Yes
height	114 mm
width	55 mm
depth	130 mm
required spacing	
with side-by-side mounting	
— forwards	10 mm
— upwards	10 mm
— downwards	10 mm
— at the side	0 mm
for grounded parts	
— forwards	10 mm
— upwards	10 mm
— at the side	6 mm
— downwards	10 mm
for live parts	
— forwards	10 mm
— upwards	10 mm
— downwards	10 mm
— at the side	6 mm
Connections/ Terminals	
type of electrical connection	
for main current circuit	screw-type terminals
for auxiliary and control circuit	screw-type terminals
at contactor for auxiliary contacts	Screw-type terminals
of magnet coil	Screw-type terminals
type of connectable conductor cross-sections for main contacts	7F
solid or stranded	2x (1 35 mm²), 1x (1 50 mm²)
finely stranded with core end processing	2x (1 25 mm²), 1x (1 35 mm²)
connectable conductor cross-section for main contacts	
finely stranded with core end processing	1 35 mm²
connectable conductor cross-section for auxiliary contacts	
solid or stranded	0.5 2.5 mm²
finely stranded with core end processing	0.5 2.5 mm ²
type of connectable conductor cross-sections	
• for auxiliary contacts	
— solid or stranded	2x (0.5 1.5 mm²), 2x (0.75 2.5 mm²)
finely stranded with core end processing	2x (0.5 1.5 mm²), 2x (0.75 2.5 mm²)
for AWG cables for auxiliary contacts	2x (0.5 1.5 min), 2x (0.75 2.5 min) 2x (20 16), 2x (18 14)
AWG number as coded connectable conductor cross section	ΔΛ (ΔΟ 10), ΔΛ (10 14)
for main contacts	18 1
for auxiliary contacts	20 14
- 101 daxillary contacto	

Safety related data	
product function	
 mirror contact according to IEC 60947-4-1 	Yes
 positively driven operation according to IEC 60947-5-1 	No
B10 value with high demand rate according to SN 31920	1 000 000
proportion of dangerous failures	
 with low demand rate according to SN 31920 	40 %
 with high demand rate according to SN 31920 	73 %
failure rate [FIT] with low demand rate according to SN 31920	100 FIT
T1 value for proof test interval or service life according to IEC 61508	20 a
protection class IP on the front according to IEC 60529	IP20
touch protection on the front according to IEC 60529	finger-safe, for vertical contact from the front
suitability for use	
 safety-related switching OFF 	Yes

Certificates/ approvals

General Product Approval



Confirmation





<u>KC</u>



Functional EMC Safety/Safety of Ma- chinery Declaration of Conformity Test Certification	cates
---	-------



Type Examination Certificate





Type Test Certificates/Test Report

Special Test Certificate

Marine / Shipping













Marine / Shipping other Railway Dangerous Good Environment



Confirmation

Confirmation

Vibration and Shock

Transport Information

Environmental Confirmations

Further information

Siemens has decided to exit the Russian market (see here).

https://press.siemens.com/global/en/pressrelease/siemens-wind-down-russian-business

Siemens is working on the renewal of the current EAC certificates.

Please contact your local Siemens office on the status of validity of the EAC certification if you intend to import or offer to supply these products to an EAC relevant market (other than the sanctioned EAEU member states Russia or Belarus).

Information on the packaging

https://support.industry.siemens.com/cs/ww/en/view/109813875

Information- and Downloadcenter (Catalogs, Brochures,...)

https://www.siemens.com/ic10

Industry Mall (Online ordering system)

Cax online generator

http://support.automation.siemens.com/WW/CAXorder/default.aspx?lang=en&mlfb=3RT2037-1AC20

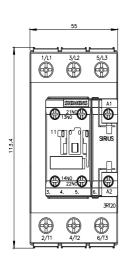
Service&Support (Manuals, Certificates, Characteristics, FAQs,...)

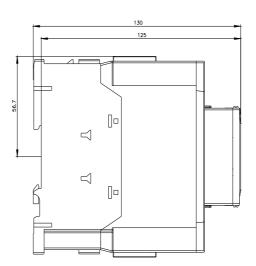
https://support.industry.siemens.com/cs/ww/en/ps/3RT2037-1AC20

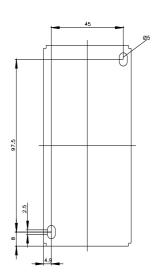
Image database (product images, 2D dimension drawings, 3D models, device circuit diagrams, EPLAN macros, ...)

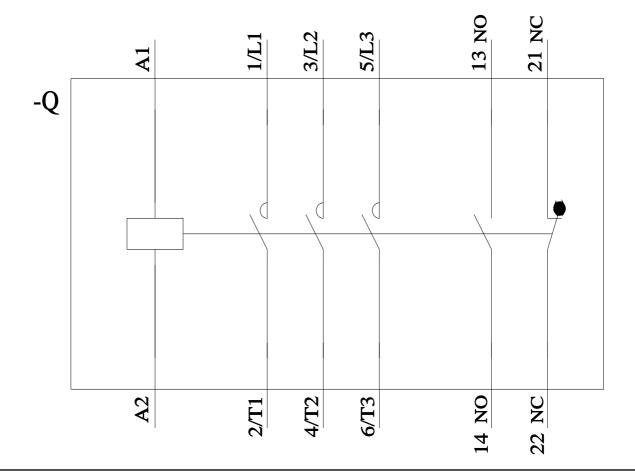
http://www.automation.siemens.com/bilddb/cax_de.aspx?mlfb=3RT2037-1AC20&lang=en

Characteristic: Tripping characteristics, I²t, Let-through current









last modified: 2/10/2023 🖸